

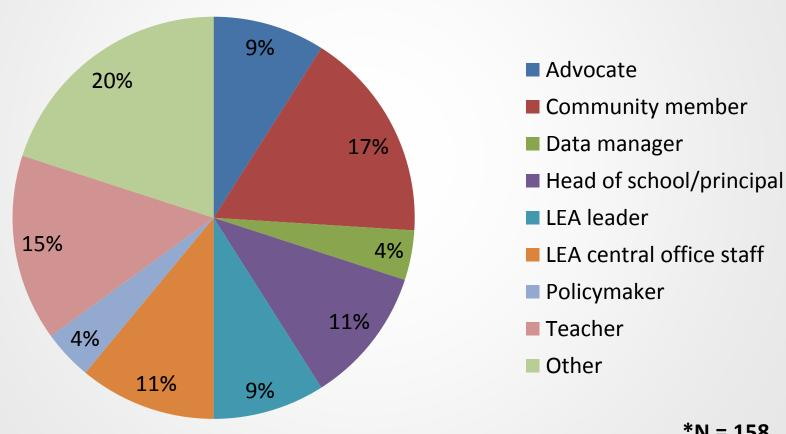


Survey Purpose & Context

- Survey allows OSSE to capture perspectives on measures for both the formal accountability system and for public reporting.
- Sections cover academic achievement, academic growth, graduation measures, English learner proficiency, subgroup weighting, and school quality and student success measures for ES/MS and HS.
- Includes additional open-ended questions and space for comments about each section.

Survey Respondents

About You: I am a...



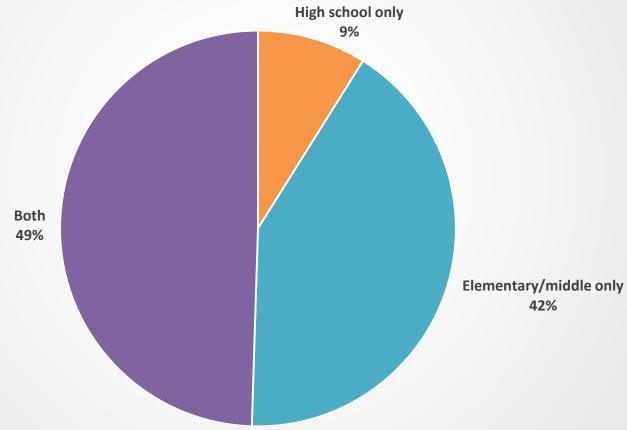
Responses as of Nov. 4, 2016

*N = 158



Perspective on Potential Measures

I have a perspective to provide on potential measures for...





Academic Achievement – PARCC & MSAA

- Most favored including overall rate of students at level 4+ on PARCC and MSAA ELA and math.
- Almost equal interest in including level 3+ overall.
- As popular was including a decrease of students at level 1.
- Less interest in incorporating the science assessment in the formal accountability framework.



Academic Growth – PARCC & MSAA

 Respondents to both the elementary/middle and high school surveys were most interested in including a growth measure such as median growth percentile (MGP), accounting for individual student progress.



Graduation Rate

- Per ESSA regulations, we must include 4-year Adjusted Cohort Graduation Rate (ACGR) in the accountability framework.
- Over half (62 percent) of respondents "strongly agreed" with the inclusion of growth in the 4-year ACGR over time.
- Respondents also expressed strong interest in including a 5-year cohort measure.



English Language Learners

Across high school and elementary/middle school, respondents expressed a similar level of interest in the three options included:

- Proficiency and growth targets on ACCESS for ELLs
 2.0 assessment
- Proficiency and growth targets on ACCESS for ELLS 2.0, as determined by developmentally appropriate grade level/band
- Proficiency and growth targets on ACCESS for ELLs
 2.0 assessment and portfolios



School Quality & Student Success - HS

Most favored options were:

- 1. Attendance metric
- 2. Advanced Placement (AP) and International Baccalaureate (IB) performance
- 3. Career and technical education measure
- 4. Student re-enrollment rate
- Measure of students meeting SAT or ACT "college ready" benchmark



School Quality & Student Success – MS/ES

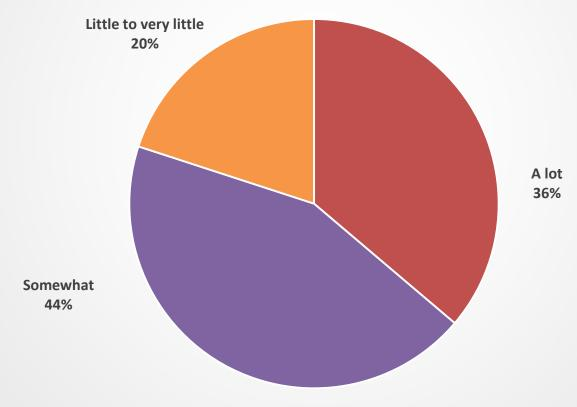
Most favored options were:

- 1. In-seat attendance
- Measure of chronic absenteeism
- 3. Measure of truancy
- 4. Discipline information
- 5. Re-enrollment rate



Weighting of Subgroups

How much do you think the performance of particular groups of students should be weighted?





Feedback on Prioritizing Other Measures

If you were able to include one measure (outside of the required ones), what would that be and why?

- School resources such as libraries, technology, etc.
- Student/parent satisfaction and school climate
- Attendance measures
- Growth over time